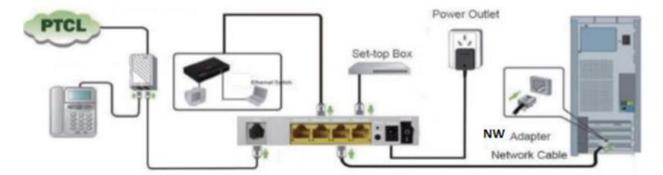
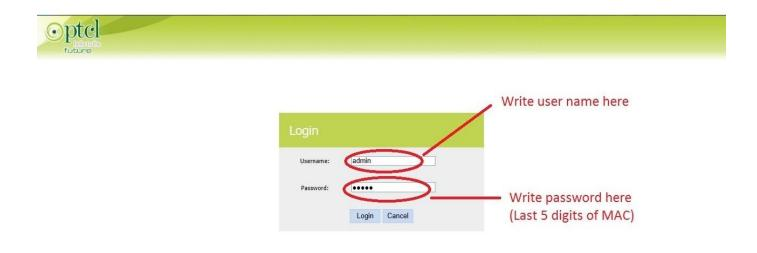
Quick Installation Guide Tenda D301

. Connect the Modem as shown in the following diagram

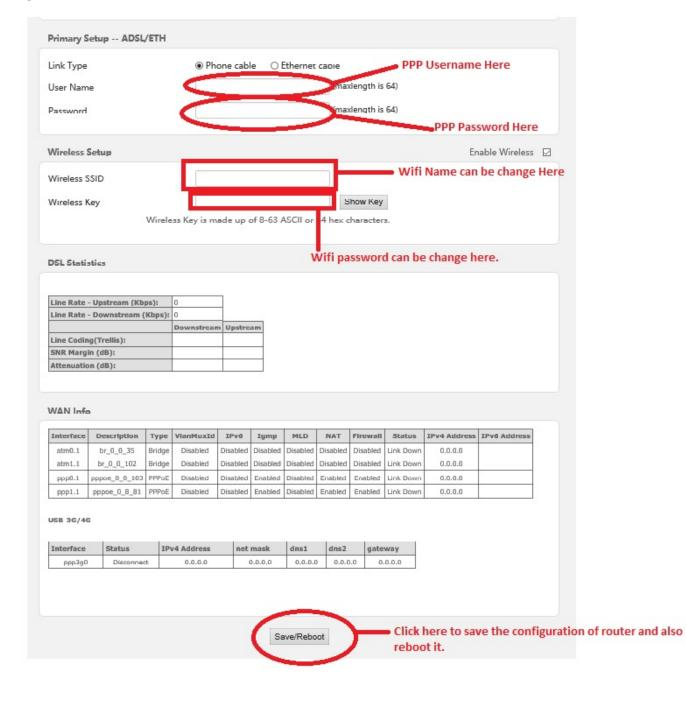


Step: 1 Open Web Browser and type **192.168.10.1**, in the below screen type User Name "**admin**" and password on the back of your modem **(Last five digits of MAC)**



Step:2 on main screen Write ppp User Name and psssword, after that click on SAVE/REBOOT button

e.g User Name: 05148322aa Password: abcd



Now your modem is connected and ready for internet usage.

