## PTCL Corporate Briefing Session

For the Year 2023

Presented By: Mohammad Nadeem Khan, GCFO Dated: 26-06-2024



## Disclaimer

Pakistan Telecommunications Company Limited (PTCL) and its subsidiaries have prepared this presentation in good faith, however, no warranty or representation, express or implied is made as to the adequacy, correctness, completeness or accuracy of any numbers, statements, opinions or estimates, or other information contained in this presentation.

The information contained in this presentation is an overview and should not be considered as the giving of investment advice by the company or any of its shareholders, directors, officers, agents, employees or advisers. Each party to whom this presentation is made available must make its own independent assessment of the company after making such investigations and taking such advice as may be deemed necessary.

Where this presentation contains summaries of documents, those summaries should not be relied upon, and the actual documentation must be referred to for its full effect.

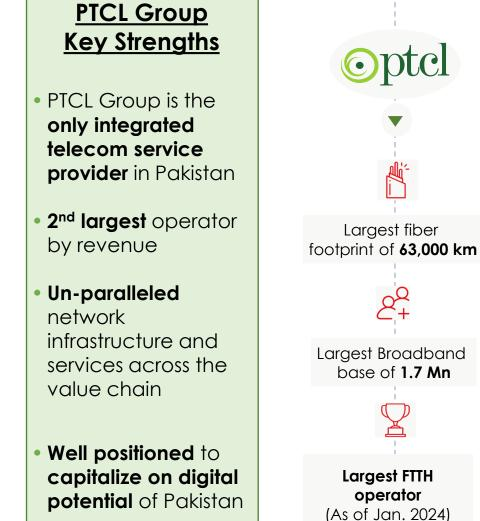
This presentation may include some "forward-looking statements". Such forward looking statements are not guarantees of future performance and may involve risk of uncertainties. Actual results may differ materially from these forward-looking statements.

#### optcl

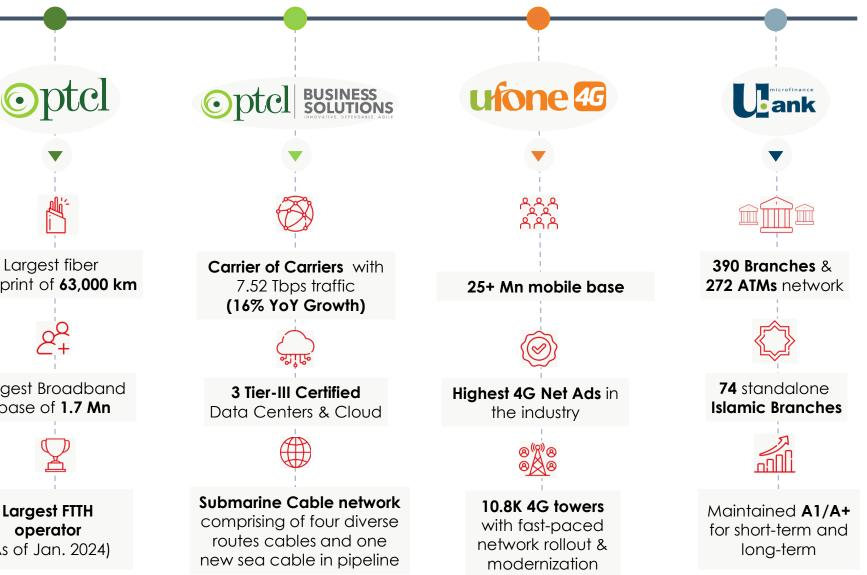
## **PTCL Group Overview**



## **PTCL Group**



**IOJ** 



## PTCL – Vision, Ambition & Corporate Values



We Strive to Win and Never Accept Defeat



#### **PTCL Management**



Hatem Mohamed Bamatraf President and Group Chief Executive Officer



Mohammad Nadeem Khan Group Chief Financial Officer



Zahida Awan Group Chief Legal Officer & Company Secretary



Shahid Abbas Group Chief Internal Auditor



Zarrar Hasham Khan Group Chief Business Solutions Officer



M. Shahzad Yousuf Chief Business Operations Officer





Jafar Khalid Group Chief Technology & Information Officer

**Muhammad Shoaib Baig** 

**Group Chief People Officer** 



Naveed Khalid Butt Group Chief Regulatory Officer



Ahmad Kamal Group Chief Customer Care Officer



Syed Mazhar Hussain Advisor to President & Group CEO



Nauman Fakhar Chief Retail Sales Officer



Syed Atif Raza Group Chief Marketing Officer



PTCL Group signed the SPA to acquire 100% stake in Telenor Pakistan\*, marked as major break-through in Telecom industry and significant achievement in the history of PTCL Group





14<sup>th</sup> December 2023, Islamabad



# PTCL Group continues with Cultural Transformation Journey & has received industry recognition



optcl

### **PTCL Retail Services**

#### Wireline Broadband







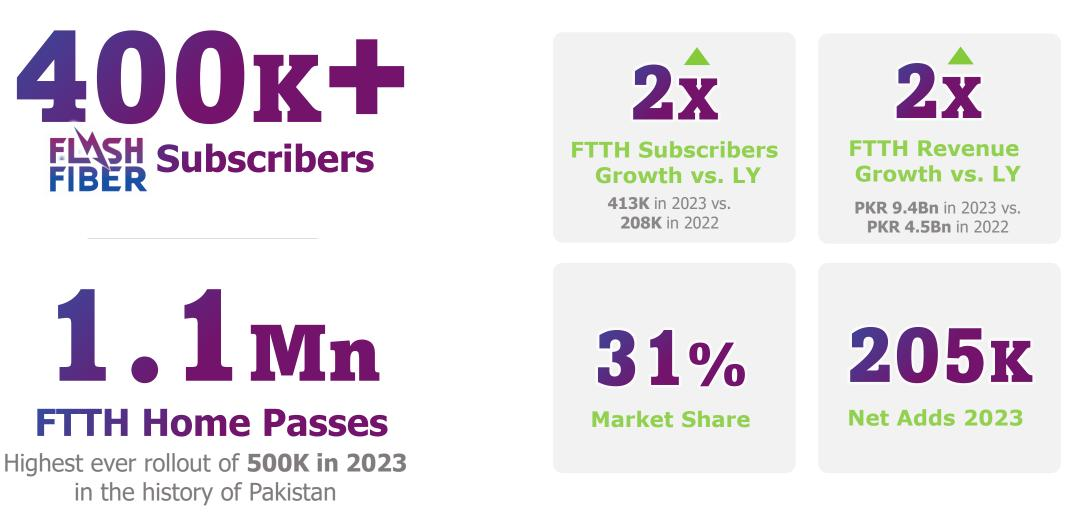
#### Smart TV and Content





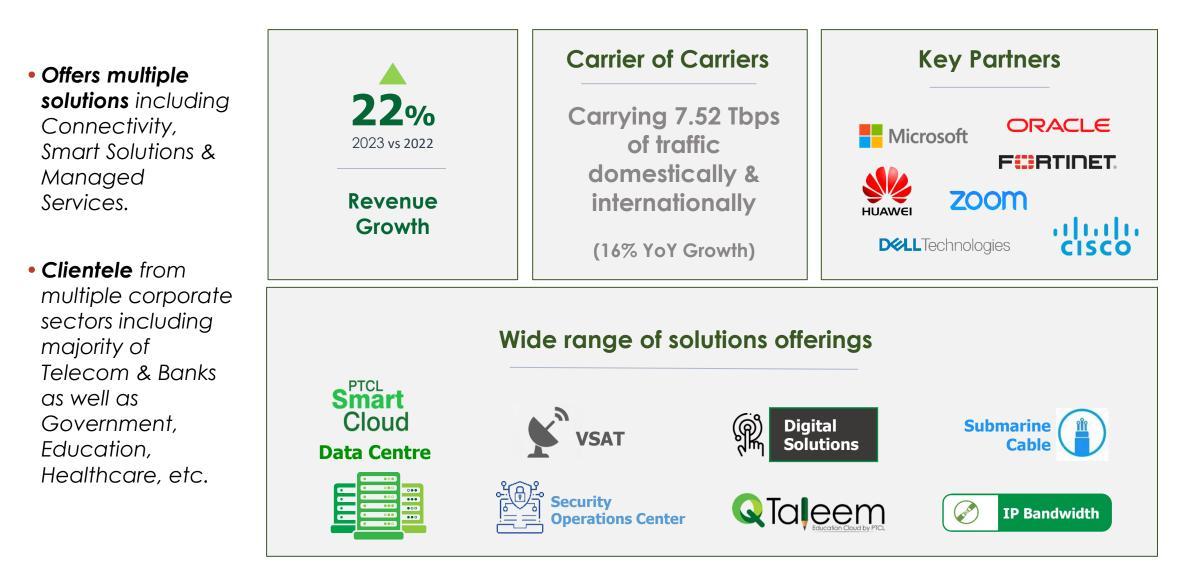


### Aggressive expansion of FTTH leading to unprecedented growth in 2023













2023 was packed with successes for Ufone and surpassed industry growth on multiple fronts



the second second second second second

### \*\*\*\*

#### Ranked No. 1 in NPS

Ufone at 31% Y'23 vs. 2<sup>nd</sup> operator at 25%



2<sup>nd</sup> Highest Net Adds Share in Y'23 1.6Mn Net Adds in Y'23



Growth Vs. LY

1.6Mn in Y'23 vs. 0.9Mn in Y'22



4G Net Adds Share in Y'23

**3Mn** 4G Net Adds in Y'23 27%

4G Subscriber Growth vs. LY

**14.5Mn** 4G Subs in Y'23 vs. **11.4Mn** in Y'22

ONIC

Launch of Digital Brand in Aug'23



Source: PTA published stats



Ubank offers diverse portfolio of microfinance banking services, including;

- Microfinance Loans & Deposits
- Islamic Banking
- International Remittances
- Rural & Urban Retail
   Banking
- •Corporate Finance & Investment

66%	Leading Branch & ATM Network
2023 vs 2022	390 272
Revenue	Branches ATMs <b>74</b>
Growth	Standalone Islamic Branches
Disbursements	Deposits
PKR 80.4 Bn	106 Bn
Increase of	YoY growth 15%



# Key Highlights



## Key Financial Highlights – 2023

**Revenue 2023** PKR 188Bn 25 % PTCL Group reported **YoY Growth\*** revenue stands highest ever with double digit revenue growth. All OPCOs contributed towards the doubleufone 4G ank Optcl digit revenue growth of PTCL Group. 66 % 15 % 26 % YoY Growth YoY Growth YoY Growth



# **Financial Highlights**



## P&L – PTCL & PTCL Group

PKR Million

P&L - PTCL				
	2023	2022	Variance	
Revenue	96,267	83,444	12,823	15%
Cost of Service	(76,102)	(65,211)	(10,890)	-17%
Gross profit	20,165	18,233	1,932	11%
Admin & Gen. Expense	(8,808)	(7,824)	(985)	-13%
Selling & Marketing Expense	(4,872)	(3,821)	(1,051)	-28%
Impairment loss on trade debts	(1,619)	(1,707)	88	5%
Operating Profit	4,865	4,881	-16	0%
Other Income	19,410	10,804	8,606	80%
Finance Cost	(10,369)	(2,172)	(8,197)	-377%
Profit before Tax	13,906	13,513	393	3%
Taxation	(4,515)	(4,459)	(56)	-1%
Profit for the period	9,391	9,053	337	4%

P&L – PTCL Group				
	2023	2022 Restated	Variance	
Revenue	188,075	151,020	37,055	25%
Cost of Sales	(151,885)	(120,383)	(31,502)	-26%
Gross Profit	36,190	30,636	5,554	18%
Admin & Gen. Expense	(25,641)	(20,432)	(5,209)	-25%
Selling & Marketing Expense	(10,734)	(8,537)	(2,197)	-26%
Impairment loss on trade debts	(1,191)	(4,594)	3,403	74%
Operating Profit/(Loss)	(1,376)	(2,926)	1,550	53%
Other Income	30,248	15,625	14,623	94%
Finance Cost	(51,779)	(29,797)	(21,981)	-74%
Loss before Tax	(22,907)	(17,099)	(5,808)	-34%
Taxation	7,363	6,184	1,179	19%
Loss for the period	(15,544)	(10,915)	(4,629)	-42%

### **PTCL Revenue**

#### PKR Million

	2023	2022	Variance (%)
Broadband & IPTV	41,185	35,269	17%
Wireless Data	1,664	2,119	-21%
Voice Services	8,254	9,016	-8%
Retail	51,103	46,404	10%
Corporate & Wholesale	34,873	28,316	23%
International	10,291	8,724	18%
Total	96,267	83,444	15%



## **PTCL Balance Sheet**

PKR Million

Balance Sheet			
	Dec-23	Dec-22	
Property, Plant and Equipment	144,018	131,490	
Long term loans and advances	32,225	20,181	
Long term investments	71,836	44,736	
Other Non Current Assets	6,370	3,386	
Non Current Assets	254,449	199,793	
Trade debts	52,587	39,293	
Stores and spares	9,433	7,637	
Cash & Cash Equivalents	10,029	5,685	
Other current assets	61,103	52,752	
Current Assets	133,153	105,367	
Total Assets	387,602	305,160	
Share capital	51,000	51,000	
Reserves	66,368	57,054	
Equity	117,368	108,054	
Non-current liabilities	103,138	70,681	
Current liabilities	167,095	126,425	
Total Liabilities & Equity	387,602	305,160	



## **Cash Flow Statement - PTCL**

PKR Million

Cash Flow Statement				
	2023	2022		
Cash Flows from operating activities	22,457	26,548		
Cash Flows from investing activities	(61,954)	(44,592)		
Cash Flows from financing activities	19,719	21,081		
Net Inc/(Dec) in Cash & Cash Equivalents	(19,778)	3,036		
Opening Cash & Cash Equivalents	5,592	2,556		
Closing Cash & Cash Equivalents	(14,185)	5,592		



## Corporate Social Responsibility

#### Corporate Social Responsibility – 2023



#### optcl

## Corporate Social Responsibility – 2023 Continued...

- Polio Eradication Campaign Awareness and vaccination promotion with National Emergency Center
- Blood Donation Drive Partnered with Fatimid Foundation, enthusiastic employee participation
- Internet for Education Provided Evo Charji Devices to Pehli Kiran Schools in Islamabad slums
- Sign Language Training Partnered with ConnectHear, trained Customer Service Center representatives
- **ConnectHear Partnership** Free data for deaf community app, enhanced accessibility
- Connected Women Workshop Co-hosted with GSMA, addressed gender gap in mobile usage
- Tree Plantation Campaign With Parks & Horticulture Authority, planted trees on Murree Expressway
- Breast Cancer Campaign Partnered with Pink Ribbon Pakistan, month-long awareness and donation drive
- Razakaar Force Launched volunteer program, strong employee participation in diverse CSR activities



## THANK YOU